


# 2019 JAY FEATHER I

Jayco



Our first camping trip! Black Rock State Park 1986





X23E KITCHEN

X23E MAIN INTERIOR



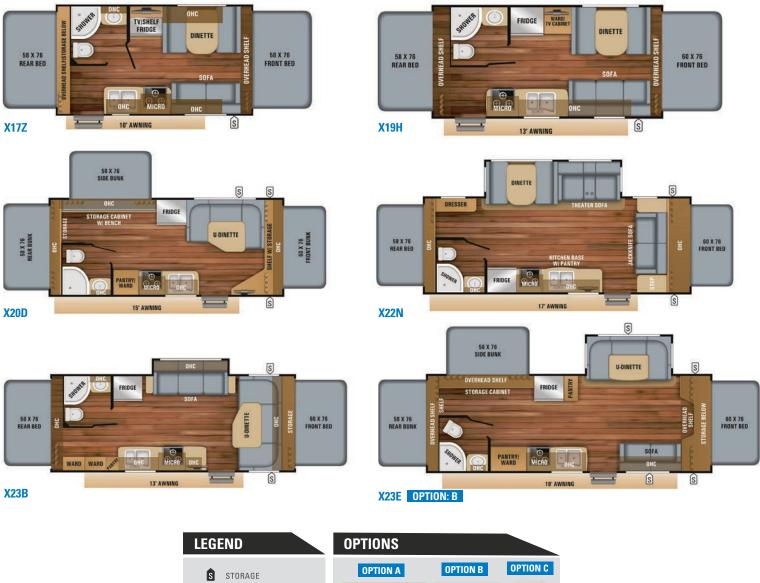
X23E CLOSED



24BHM MURPHEY BED DOWN

27BH BAJA PACKAGE

#### **JAY FEATHER HYBRID FLOORPLANS**



| S      | STORAGE           |
|--------|-------------------|
| Ð      | TRAILER HITCH     |
| MICRO  | MICROWAVE         |
| OHC    | OVERHEAD CABINETS |
| FRIDGE | REFRIGERATOR      |
|        |                   |





# **JAY FEATHER HYBRID SPECS**

|           |                              |                   |                                  |                    |                               |                     |                                |                               |  |                                 | (                                |                   |
|-----------|------------------------------|-------------------|----------------------------------|--------------------|-------------------------------|---------------------|--------------------------------|-------------------------------|--|---------------------------------|----------------------------------|-------------------|
| FLOORPLAN | EXTERIOR<br>TRAVEL<br>LENGTH | EXTERIOR<br>WIDTH | EXTERIOR<br>HEIGHT<br>(WITH A/C) | INTERIOR<br>HEIGHT | UNLOADED<br>VEHICLE<br>WEIGHT | DRY HITCH<br>WEIGHT | GROSS VEHICLE<br>WEIGHT RATING | CARGO<br>CARRYING<br>CAPACITY | FRESH WATER<br>CAPACITY<br>(INCLUDES WATER HEATER) | GREY WASTE<br>WATER<br>CAPACITY | BLACK WASTE<br>WATER<br>CAPACITY | SLEEP<br>CAPACITY |
| X17Z      | 18' 4"                       | 8' 0"             | 10' 0"                           | 6' 6"              | 3,195                         | 450                 | 3,950                          | 755                           | 28.5   | 30.5                            | 22.5                             | 6 - 7             |
| X19H      | 20' 8"                       | 8' 0"             | 10' 3"                           | 6' 6"              | 3,815                         | 367                 | 4,950                          | 1,135                         | 48.0   | 30.5                            | 22.5                             | 6 - 7             |
| X20D      | 22' 9"                       | 8' 0"             | 10' 0"                           | 6' 6"              | 4,070                         | 426                 | 5,000                          | 930                           | 48.0   | 30.5                            | 30.5                             | 7 - 8             |
| X22N      | 25' 6"                       | 8' 0"             | 10' 9"                           | 6' 6"              | 5,130                         | 550                 | 6,150                          | 1,020                         | 48.0   | 30.5                            | 30.5                             | 5 - 6             |
| X23B      | 24' 5"                       | 8' 0"             | 10' 3"                           | 6' 6"              | 4,425                         | 495                 | 5,500                          | 1,075                         | 48.0   | 30.5                            | 22.5                             | 6 - 7             |
| X23E      | 26' 8"                       | 8' 0"             | 10' 8"                           | 6' 6"              | 5,105                         | 620                 | 6,150                          | 1,045                         | 48.0   | 30.5                            | 22.5                             | 8 - 9             |

#### \*Estimated

4


Unloaded Vehicle Weight (UVW): Sometimes referred to as "Dry Weight," UVW means the typical weight of this trailer as built at the factory. The UVW, as used in product literature and other promotional materials, does not include cargo, fresh water, propane, options or dealer-installed accessories.

Gross Vehicle Weight Rating (GVWR): GVWR means the maximum permissible weight of the trailer, including the UVW plus personal items, all cargo, fluids, options and dealer-installed accessories. The GVWR is equal to or greater than the sum of the UVW and the CCC.

Cargo Carrying Capacity (CCC): CCC means the maximum weight of personal items, food, fresh water, propane, tools, other cargo and dealer-installed accessories that can be carried by the trailer. CCC is equal to or less than GVWR minus UVW. The addition of options will decrease the CCC.

Hitch Weight (HW): The hitch weight, as used in product literature and other promotional materials, does not include cargo, fresh water, propane gas, options or dealer-installed accessories. The addition of these types of items will either add to or subtract from the stated hitch weight.

It is important for your safety and enjoyment that your tow vehicle be adequately sized and equipped to tow and handle the GVWR of the RV you select. Review weights and rating of your tow vehicle and consult a competent advisor for questions or advice. Whether you are new to RVing or a veteran, get a feel for the performance of your tow vehicle before heading out on the roadways. When you tow an RV, you must drive differently than when you drive a single vehicle. Practice hooking up, driving, backing up and braking in a safe environment or seek out professional instruction. Jayco affixes a weight label to each RV which lists weight information for that vehicle. See specifications chart on next page.



| FLOORPLAN | EXTERIOR<br>TRAVEL<br>LENGTH | EXTERIOR<br>WIDTH | EXTERIOR<br>HEIGHT<br>(WITH A/C) | INTERIOR<br>HEIGHT | UNLOADED<br>VEHICLE<br>WEIGHT | DRY HITCH<br>WEIGHT | GROSS VEHICLE<br>WEIGHT RATING | CARGO<br>CARRYING<br>CAPACITY | FRESH WATER<br>CAPACITY<br>(INCLUDES WATER HEATER) | GREY WASTE<br>WATER<br>CAPACITY | BLACK WASTE<br>WATER<br>CAPACITY | SLEEP<br>CAPACITY |
|-----------|------------------------------|-------------------|----------------------------------|--------------------|-------------------------------|---------------------|--------------------------------|-------------------------------|--|---------------------------------|----------------------------------|-------------------|
| X213      | 24' 1"                       | 8' 0"             | 10' 3"                           | 6' 6"              | 4,460                         | 438                 | 5,500                          | 1,040                         | 48.0   | 30.5                            | 22.5                             | 6 - 9             |
| 20BH      | 23′ 9″                       | 8' 0"             | 10′ 3″                           | 6' 6"              | 4,290                         | 505                 | 5,500                          | 1,210                         | 48.0   | 30.5                            | 30.5                             | 5 - 8             |
| 21RD      | 24′11″                       | 8' 0"             | 10′ 4″                           | 6' 6"              | 4,295                         | 535                 | 5,500                          | 1,205                         | 48.0   | 30.5                            | 30.5                             | 3 - 4             |
| 23BHM     | 28' 9"                       | 8' 0"             | 10' 3"                           | 6' 6"              | 4,850                         | 530                 | 6,000                          | 1,150                         | 48.0   | 30.5                            | 30.5                             | 7 - 8             |
| 23RB      | 28' 3"                       | 8' 0"             | 10' 3"                           | 6' 6"              | 4,805                         | 500                 | 6,000                          | 1,195                         | 48.0   | 30.5                            | 30.5                             | 4 - 5             |
| 23RBM     | 27' 0"                       | 8' 0"             | 10' 8"                           | 6' 6"              | 5,040                         | 525                 | 6,250                          | 1,210                         | 48.0   | 30.5                            | 30.5                             | 3 - 4             |
| 24BHM     | 29' 2"                       | 8' 0"             | 10' 8"                           | 6' 6"              | 5,465                         | 585                 | 6,750                          | 1,285                         | 48.0   | 30.5                            | 30.5                             | 5 - 8             |
| 24RL      | 28' 5"                       | 8' 0"             | 10' 10"                          | 6' 6"              | 5,285                         | 584                 | 6,500                          | 1,215                         | 48.0   | 30.5                            | 30.5                             | 4 - 5             |
| 25RB      | 30′ 5″                       | 8' 0"             | 10′ 9″                           | 6' 6"              | 5,595                         | 560                 | 7,000                          | 1,485                         | 48.0   | 30.5                            | 30.5                             | 4 - 6             |
| 27BH      | 32' 4"                       | 8' 0"             | 10' 11"                          | 6' 6"              | 6,015                         | 630                 | 7,500                          | 1,485                         | 48.0   | 61*                             | 30.5                             | 8 - 10            |
| 27RL      | 31' 6"                       | 8' 0"             | 10' 11"                          | 6' 6"              | 5,755                         | 650                 | 7,000                          | 1,245                         | 48.0   | 30.5                            | 30.5                             | 4 - 6             |
| 290B      | 34' 11"                      | 8' 0"             | 10' 11"                          | 6' 6"              | 6,425                         | 725                 | 7,500                          | 1,075                         | 48.0   | 61*                             | 30.5                             | 7 - 12            |

#### **STANDARDS AND OPTIONS**

#### **STANDARD EXTERIOR EQUIPMENT**

| Aerodynamic, rounded front profile with front diamond plate                       | American-made nitro-filled Goodyear® radia       |
|---|--|
| Modern retro graphics package with two-colored sidewall                           | Aluminum rims                                    |
| Stronghold VBL™ vacuum-bonded, laminated floor, side, rear and front walls        | 20 lb. propane bottles with auto regulator (2    |
| including slideout room walls   | 13,500 BTU A/C                                   |
| Vacuum-bonded, laminated bed platforms with reverse-cambered support (1,100 lb.   | Spare tire with cover                            |
| capacity) (all hybrids)   | Detachable power cord                            |
| Keyed Alike™ lock system on tent latches (all hybrids)                            | Power awning with LED lights                     |
| Magnum Truss™ Roof System with one-piece seamless DiFlex II material              | Black tank flush                                 |
| Norco® NextGen frame with integrated A-frame                                      | Outside shower                                   |
| Single axle (X17Z only)   | Exterior TV bracket with 110V electric and ca    |
| Dual axles (N/A X17Z)   | Power tongue with manual stabilizer jacks (4     |
| G20 tinted safety glass windows   | 6 gallon gas/electric DSI water heater           |
| Marine-grade exterior speakers (2)  | Solar prep (roof mounted)                        |
| American-made Dexter EZ Lube® axles   | AM/FM/CD/DVD/Bluetooth® stereo                   |
| Galvanized steel, impact-resistant wheel wells                                    | Enclosed underbelly with glacier package         |
| Slideouts with double seals, barrier sponges and U-channel drip spout             |  |
| (select models)   | OPTIONS  |
| 30 amp service  | Drying rack/sink cover                           |
| Outside grill propane quick-connect port  | 24 inch LED TV (select models)                   |
| Water-repellent, scratch-resistant Jayco DuraTek™ vinyl tent material with zipper | 32 inch LED TV (select models)                   |
| windows (all hybrids)   | 15,000 BTU roof-mounted A/C                      |
| Permanently attached tent-to-bed base design (all hybrids)                        | Exterior grill                                   |
| Rear camera backup prep (select models)   | Fan-Tastic Fan power roof vent (placement s      |
| Folding assist handle on main entry doors   | Outside cook kitchen (select models)             |
|   | Roof ladder (select models)                      |
| STANDARD INTERIOR EQUIPMENT   | 2-bike carrier rack (A-frame mounted)            |
| Screwed and glued cabinetry   | Baja Edition 15 inch off-road Goodyear mud       |
| Smoked glass decorative inserts (select overhead cabinets)                        | enclosed underbelly with foil insulation (sele   |
| Ball-bearing drawer glides with 75 lb. capacity                                   | Tri-fold sofa in lieu of jacknife sofa (select m |
| Crown molding on ceiling  | 50 amp service (23RL, 25BH, 27RL, and 29RE       |
| LED lighting throughout   | 2nd A/C  |
| 6 cu. ft. refrigerator (5 cu. ft. X17Z)   | Power stabilizing jacks (select models)          |
|   |  |

#### Residential oven with 3 burner cooktop and upgraded grate exterior Residential-style seamless kitchen countertops Vinyl plank-style flooring Microwave Plywood dinette, bunk and bed bases Murphy bed design allowing pass-through exterior storage access 4 inch high density dinette cushions with vinyl backing Woodgrain accent paneling on select interior walls Jayco exclusive Simmons® mattress with bedspread (select models) Jayco exclusive teddy bear "soft-touch" residential-style mattress (select models) 110V outlet and corner shelf in fixed bunks USB/110V recessed tower in kitchen or living area Plastic foot flush toilet in all models Bath skylight and roof vent Solid shower enclosure (select models)

| CUSTOMER VALUE PACKAGE (MANDATORY)   |
|--|
| American-made nitro-filled Goodyear® radial tires with self-adjusting brakes |
| Aluminum rims  |
| 20 lb. propane bottles with auto regulator (2)                               |
| 13,500 BTU A/C   |
| Spare tire with cover  |
| Detachable power cord  |
| Power awning with LED lights   |
| Black tank flush   |
| Outside shower   |
| Exterior TV bracket with 110V electric and cable outlets                     |
| Power tongue with manual stabilizer jacks (4)                                |
| 6 gallon gas/electric DSI water heater                                       |
| Solar prep (roof mounted)  |
| AM/FM/CD/DVD/Bluetooth® stereo   |
| Enclosed underbelly with glacier package                                     |
|  |
| OPTIONS  |
| Drying rack/sink cover   |
| 24 inch LED TV/ (solost models)  |

specific per model) d tires, aluminum rims, flipped axle, lect models) models) RB) Power stabilizing jacks (select models) 30 lb. propane bottles with auto regulator (2) (select models) Theater seating in lieu of jacknife sofa (select models)

#### **INTERIOR DÉCORI**

Tub/shower surround (select models)

| OULDER |                       |             |
|--------|-----------------------|-------------|
| B      | SOFA/CHAIR MICROSUEDE | MAIN ACCENT |





# **ALL INTERIORS**



# **EXPANDABLE TENTS DELIVER SPACE TO SPARE**



#### **ENJOY AN EASY FOUR-STEP SETUP:**

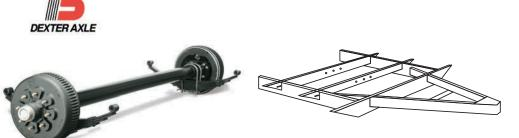
- 1. Unlatch the bed platform (left).
- 2. Guide the bed platform down.
- 3. Insert the bed bow brace (right). 4. Make the bed and enjoy!

#### **JAY FEATHER COMPETITIVE ADVANTAGES -**



### **5-YEAR TENT WARRANTY**

We also offer five-year coverage on our tents, with parts, labor and freight covered the first two years; factory labor and return freight during years three, four and five.



American-made Dexter Axles with Self-Adjusting Brakes and Galvanized Wheel Wells

American-made Norco Frame with Integrated A-Frame





Enclosed Underbelly with Glacier Package



Rear Camera Back Up Prep

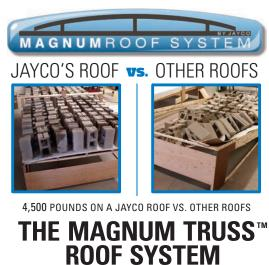


Rounded Front Profile with Increased Pass Through Storage





At Jayco, we build our RVs to handle every adventure, then back them with our industryleading 2-year limited warranty. We, with support from our select partners, have you covered for 2 camping seasons. That's 730 days. You won't find a better warranty in the business, because the only strings we attach are those that deliver the ultimate in reliability. That's the Jayco difference. So go explore. For a copy of our 2-year limited warranty with complete terms and conditions, please contact your local Jayco dealer.



**50 percent stronger** 



Featuring Durawall® Technology—ENGINEERED to help you tow with confidence



Est, 1968

Jayco, Inc. | P.O. Box 460 | Middlebury, IN 46540 @ RVIA

See dealer for further information and prices. All information in this brochure and on www.jayco.com is the latest available at the time of publication approval. Jayco reserves the right to make changes and to discontinue models without notice or obligation. Photography may show optional equipment or props used for decoration purposes only. RVs built for sale in Canada may differ to conform to Canadian codes. JAYCO and the JAYCO BIRD IN FLIGHT are registered trademarks of Jayco, Inc. Printed in USA 20K 11/2018 ©2018 Jayco, Inc. 274875-1



We work hard—so you can play hard. From finding the perfect Jayco for your family to providing flexible financing options and full-service support, we're here to help.

Meet your Jayco Dealer

